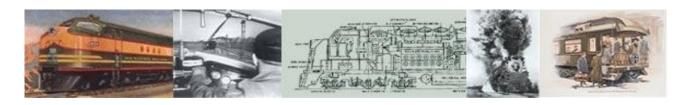
# John W. Barriger III National Railroad Library AT THE UNIVERSITY OF MISSOURI - ST. LOUIS



## **Report on the Barriger Library Funds The Complete Accounting**

The Fiscal Years Ended June 30, 2012, 2011 and 2010

Special Collection of the St. Louis Mercantile Library at UM-St. Louis The Fiscal Years Ended June 30, 2012, 2011 and 2010

## **Table of Contents**

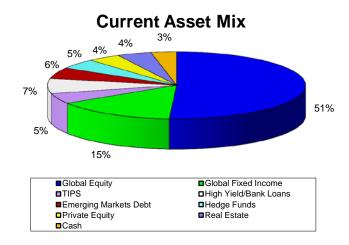
DESCRIPTION	PAGE
Investment Performance and Portfolio Asset Mix for the University of Missouri System's Balanced Pool:	
Through June 30, 2012	1
Summary of Gifts	2
Summary of Fund Balances	3
Consolidating Balance Sheet:	
At June 30, 2012	4
At June 30, 2011	5
At June 30, 2010	6
Consolidating Income Statement and Changes in Fund Balance:	
For the Fiscal Year Ended June 30, 2012	7
For the Fiscal Year Ended June 30, 2011	8
For the Fiscal Year Ended June 30, 2010	9
Consolidating Income Statement and Changes In Fund Balance:	
For the Period from the Effective Affiliation Date of	
April 1, 1997 through June 30, 2012	10
Notes To The Report	11 - 13

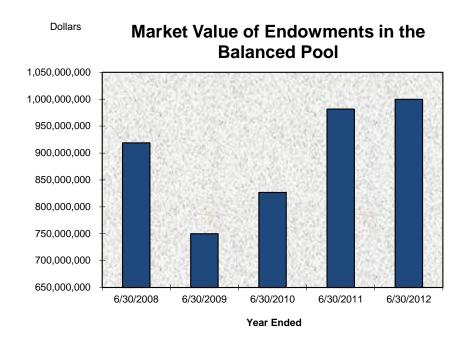
## UNIVERSITY OF MISSOURI BALANCED POOL

As of June 30, 2012 the market value of endowments in the Balanced Pool was \$999 million. The objective of the pool is to provide income for expenditure while preserving the purchasing power of the endowment principal. In order to meet this objective, the fund distributes about 5 percent annually of a trailing 12-quarter average of the endowment's market value. The actual amount available to distribute in any given year will not exceed 106% of the prior year's distribution, or be less than 96% of the prior year's distribution.

The fund is invested for long-term growth, with broadly diversified investments to reduce risk. The fund employs a total return approach, with an emphasis on equities. The pool is invested in U.S. and international equities, as well as emerging markets equities.

The pool has investments in fixed income, both U.S. and international, including a dedicated allocation to TIPS (Treasury Inflation-Protected Securities). In addition to the above, the pool also has small allocations to hedge funds, real estate, and private equity investments to further diversify the investment portfolio. The current asset mix of the pool is shown below.





## Historical Total Returns (Annualized) For Periods Ended June 30, 2012

(Returns are shown net of investment managers' fees)

	Univ of Mo	Univ of Mo	MSCI	Barclays	СРІ
	Total Return	Benchmark	World (Eqys)	Global (Bonds)	
1-year	-0.9%	0.5%	-4.4%	2.7%	1.7%
3-years	10.3	10.9	11.6	6.0	2.1
5-years	1.1	1.2	-2.4	6.7	2.0
10-years	6.4	6.8	5.7	6.5	2.5

Page 2 of 13

### John W. Barriger III National Railroad Library Special Collection of the St. Louis Mercantile Library at UM-St. Louis

## **SUMMARY OF GIFTS**

For the Periods Indicated

	Voc	ar Ended June 30,		April 1, 1997 Through June 30
	2010	2011	2012	2012
Barriger Library Funds	2010	2011	2012	2012
Endowed:				
				77 coo
John W. Barriger III Library	-	-	-	77,693
Elizabeth T. Barriger Book	-	-	-	13,971
AAR Scholarship *	-	-	=	10,000
Union Pacific Acquisitions *	-	9,500	-	57,000
CN Acquisitions *	- 5 251	- 5.022	-	20,000
John W. Barriger IV Robert McKnight Curatorship *	5,351	5,032	-	18,683 1,000,000
Robert McKnight Curatorship *	5,351	14,532	<del></del>	1,197,347
Evnandablas	3,331	14,332	<u>-</u> _	1,177,547
Expendable:	775			74.22
John W. Barriger III Library	775	-	-	74,226
Elizabeth T. Barriger Book	60	-	-	9,310
AAR Scholarship	-	-		12.000
Union Pacific Acquisitions ** CN Acquisitions	-	-	9,500	12,000
Robert McKnight Curatorship	_	-	-	
Oral History Project	_	-	-	2,750
Barriger Campaign for E & G **	49,220	34,693	39,522	526,479
The West the Railroads Made	77,220	54,075	37,322	254,111
Robert McKnight Manuscript	_	_	_	15,000
Robert Werkinght Manuscript	50,055	34,693	49,022	893,876
Total Gifts	55,406	49,225	49,022	2,091,223
		0 -00		
Campaign for Excellence & Growth-Endowed	40.220	9,500	40.022	1,087,000
* Campaign for Excellence & Growth-Expendable	49,220	34,693	49,022	538,479
Total Campaign for Excellence & Growth	49,220	44,193	49,022	1,625,479

Funds Not Available to Barriger Library				
Gift to Robert McKnight Unitrust	_	-	=	1,729,375

Gifts-In-Kind to the John W. Barriger	III Library E.	xpendable F	unds	
Gifts-In-Kind	15,725	11,900	5,713	568,860

Special Collection of the St. Louis Mercantile Library at UM-St. Louis

## **SUMMARY OF FUND BALANCES \***

As of the Date Indicated

	April 1,		June 30,	
	1997	2010	2011	2012
Barriger Library Funds				
Endowed:				
John W. Barriger III Library	201,269	333,805	380,660	356,787
Elizabeth T. Barriger Book	70,499	99,878	113,897	106,754
AAR Scholarship	-	10,793	12,308	11,536
Union Pacific Acquisitions	-	50,507	67,707	64,511
CN Acquisitions	-	21,174	24,146	22,632
Robert McKnight Curatorship	-	1,079,097	1,243,609	1,176,281
John W. Barriger IV	-	13,590	22,036	21,798
	271,768	1,608,844	1,864,363	1,760,299
Expendable:				
John W. Barriger III Library	-	32,228	35,767	26,469
Elizabeth T. Barriger Book	-	3,494	148	5,231
Photo Negative Fund	882	-	-	-
AAR Scholarship	-	4,410	5,070	5,722
Union Pacific Acquisitions	-	10,549	5,442	9,555
CN Acquisitions	-	6,874	8,135	86
Robert McKnight Curatorship	-	897	2,650	155
Oral History Project	7,953	14,120	14,405	14,696
Barriger Campaign for E & G	-	79,335	91,810	81,088
The West the Railroads Made	-	14,460	12,570	-
Robert McKnight Manuscript	-	9,425	9,615	9,809
_	8,835	175,792	185,612	152,811
Barriger Library Total	280,603	1,784,636	2,049,975	1,913,110

<sup>\*</sup> Excludes Gifts-In-Kind.

## John W. Barriger III National Railroad Library

#### Special Collection of the St. Louis Mercantile Library at UM-St. Louis

#### CONSOLIDATING BALANCE SHEET

June 30, 2012

Endowed Funds	John W. Barriger III Library	Elizabeth Barriger Book	AAR Scholarship	Union Pacific Acquisitions	CN Acquisitions	Robert McKnight Curatorship	John W. Barriger IV				Total Endowed
Assets:			<u> </u>	<del> </del>	-	-					
Cash and Short-term Funds	-	-	_	-	-	-	-				-
Investment-UM Balanced Pool	356,787	106,754	11,536	64,511	22,632	1,176,281	21,798				1,760,299
Total Assets	356,787	106,754	11,536	64,511	22,632	1,176,281	21,798				1,760,299
Liabilities and Fund Balance:											
Liabilities	-	-	-	-	-	-	-				-
Fund Balance-Endowed	356,787	106,754	11,536	64,511	22,632	1,176,281	21,798				1,760,299
Total Liabilities and Fund Balance	356,787	106,754	11,536	64,511	22,632	1,176,281	21,798				1,760,299
		Fun	ds with a Related	Endowed Fund (S	See Above)			Expendable	e Funds Only		
									The West		
	John W.	Elizabeth		Union		Robert	Oral	Barriger	the	Robert	
	Barriger III	Barriger	AAR	Pacific	CN	McKnight	History	Campaign	Railroads	McKnight	Total
Expendable Funds	Library	Book	Scholarship	Acquisitions	Acquisitions	Curatorship	Project	for E&G	Made	Manuscript	Expendable
Assets:											
Cash and Short-term Funds	26,469	5,231	5,722	9,555	86	472	14,696	81,575	-	9,809	153,615
Investment-UM Balanced Pool											
Total Assets	26,469	5,231	5,722	9,555	86	472	14,696	81,575	-	9,809	153,615
Liabilities and Fund Balance:											
Liabilities	-	-	-	-	-	317	-	487	-	-	804

9,555

9,555

86

86

155

472

14,696

14,696

81,088

81,575

9,809

9,809

152,811 153,615

Fund Balance-Expendable

Total Liabilities and Fund Balance

26,469

26,469

5,231

5,231

5,722

## John W. Barriger III National Railroad Library

#### Special Collection of the St. Louis Mercantile Library at UM-St. Louis

#### CONSOLIDATING BALANCE SHEET

June 30, 2011

	John W. Barriger III	Elizabeth Barriger	AAR	Union Pacific	CN	Robert McKnight	John W.				Total
Endowed Funds	Library	Book	AAK Scholarship	Acquisitions	Acquisitions	Curatorship	John W. Barriger IV				Endowed
Assets:					11						
Cash and Short-term Funds	-	_	_	9,500	-	-	_				9,50
Investment-UM Balanced Pool	380,660	113,897	12,308	58,207	24,146	1,243,609	22,036				1,854,86
Total Assets	380,660	113,897	12,308	67,707	24,146	1,243,609	22,036				1,864,36
iabilities and Fund Balance:											
Liabilities	-	-	-	-	-	-	-				-
Fund Balance-Endowed	380,660	113,897	12,308	67,707	24,146	1,243,609	22,036				1,864,3
Total Liabilities and Fund Balance	380,660	113,897	12,308	67,707	24,146	1,243,609	22,036				1,864,3
		Fun	ds with a Related	Endowed Fund (S	See Above)			Expendable	e Funds Only		
	John W.	Elizabeth		Union		Robert	Oral	Barriger	The West the	Robert	
	Barriger III	Barriger	AAR	Pacific	CN	McKnight	History	Campaign	Railroads	McKnight	Total
Expendable Funds	Library	Book	Scholarship	Acquisitions	Acquisitions	Curatorship	Project	for E&G	Made	Manuscript	Expendable
4										<del></del>	
ssets:											
Cash and Short-term Funds	36,089	148	5,070	5,442	8,135	2,650	14,405	91,810	12,570	9,615	185,9
Assets:  Cash and Short-term Funds Investment-UM Balanced Pool	36,089	148	5,070	5,442	8,135	2,650	14,405	91,810	12,570	9,615	185,9

5,442

5,442

8,135

8,135

2,650

2,650

14,405

14,405

91,810

91,810

12,570

12,570

9,615

9,615

322

185,612

185,934

Liabilities

Fund Balance-Expendable

Total Liabilities and Fund Balance

322

148

148

5,070

5,070

35,767

## John W. Barriger III National Railroad Library

## Special Collection of the St. Louis Mercantile Library at UM-St. Louis

## CONSOLIDATING BALANCE SHEET

June 30, 2010

	John W.	Elizabeth		Union		Robert					
	Barriger III	Barriger	AAR	Pacific	CN	McKnight	John W.				Total
Endowed Funds	Library	Book	Scholarship	Acquisitions	Acquisitions	Curatorship	Barriger IV				Endowed
Assets:											
Cash and Short-term Funds	-	-	-	-	-	-	-				-
Investment-UM Balanced Pool	333,805	99,878	10,793	50,507	21,174	1,079,097	13,590				1,608,844
Total Assets	333,805	99,878	10,793	50,507	21,174	1,079,097	13,590				1,608,844
Liabilities and Fund Balance:											
Liabilities	-	-	-	-	-	-	-				-
Fund Balance-Endowed	333,805	99,878	10,793	50,507	21,174	1,079,097	13,590				1,608,844
Total Liabilities and Fund Balance	333,805	99,878	10,793	50,507	21,174	1,079,097	13,590				1,608,844
		Fun	ds with a Related	Endowed Fund (S	See Above)			Expendable	e Funds Only		
									The West		
	John W.	Elizabeth		Union		Robert	Oral	Barriger	the	Robert	
	Barriger III	Barriger	AAR	Pacific	CN	McKnight	History	Campaign	Railroads	McKnight	Total

		Fun	ds with a Related	Endowed Fund (S	See Above)			Expendable	e Funds Only		
									The West		
	John W.	Elizabeth		Union		Robert	Oral	Barriger	the	Robert	
	Barriger III	Barriger	AAR	Pacific	CN	McKnight	History	Campaign	Railroads	McKnight	Total
Expendable Funds	Library	Book	Scholarship	Acquisitions	Acquisitions	Curatorship	Project	for E&G	Made	Manuscript	Expendable
Assets:											
Cash and Short-term Funds	32,228	3,494	4,410	10,549	6,874	897	14,120	79,335	14,460	9,425	175,792
Investment-UM Balanced Pool											
Total Assets	32,228	3,494	4,410	10,549	6,874	897	14,120	79,335	14,460	9,425	175,792
Liabilities and Fund Balance:											
Liabilities	-	-	-	-	-	-	-	-	-	-	-
Fund Balance-Expendable	32,228	3,494	4,410	10,549	6,874	897	14,120	79,335	14,460	9,425	175,792
Total Liabilities and Fund Balance	32,228	3,494	4,410	10,549	6,874	897	14,120	79,335	14,460	9,425	175,792

Special Collection of the St. Louis Mercantile Library at UM-St. Louis

#### CONSOLIDATING INCOME STATEMENT AND CHANGES IN FUND BALANCE

For the Fiscal Year Ended June 30, 2012

	John W.			Union		Robert					
	Barriger III	Elizabeth	AAR	Pacific	CN	McKnight	John W.				Total
Endowed Funds	Library	Barriger Book	Scholarship	Acquisitions	Acquisitions	Curatorship	Barriger IV	_			Endowed
Revenues:											
Gifts - Campaign for Excel. & Growth	-	-	-	-	-	-	-				-
Gifts - Other	-	-	-	-	-	-	-				-
Investment Earnings	(3,915)	(1,171)	(127)	(649)	(248)	(12,906)	(238	)			(19,254)
Other Revenue								_			
Total Revenues	(3,915)	(1,171)	(127)	(649)	(248)	(12,906)	(238	)			(19,254)
Expenses:											
Endowment Management Fee	(3,285)	(983)	(106)	-	(208)	-	-				(4,582)
Transfer from Endowment Earnings -											
Distribution to Expendable	(16,673)	(4,989)	(539)	(2,547)	(1,058)	(54,422)	-				(80,228)
Fund Balance, Beginning	380,660	113,897	12,308	67,707	24,146	1,243,609	22,036	=.			1,864,363
Fund Balance, End	356,787	106,754	11,536	64,511	22,632	1,176,281	21,798				1,760,299
		Funds	with a Related E	Endowed Fund (Se	e Above)			Expendable	Funds Only		
		•	•	•	•				The West		
	John W.			Union		Robert	Oral	Barriger	the	Robert	
	Barriger III	Elizabeth	AAR	Pacific	CN	McKnight	History	Campaign for	Railroads	McKnight	Total

		Funds	with a Related I	Endowed Fund (Se	e Above)			Expendable	Funds Only		
									The West		
	John W.			Union		Robert	Oral	Barriger	the	Robert	
	Barriger III	Elizabeth	AAR	Pacific	CN	McKnight	History	Campaign for	Railroads	McKnight	Total
Expendable Funds	Library	Barriger Book	Scholarship	Acquisitions	Acquisitions	Curatorship	Project	E&G	Made	Manuscript	Expendable
Revenues:											
Gifts - Campaign for Excel. & Growth	-	-	-	9,500	-	-	-	39,522	-	-	49,022
Gifts - Other	-	-	-	-	-	-	-	-	-	-	-
Investment Earnings	936	94	113	65	74	616	291	1,892	106	194	4,381
Other Revenue									289		289
Total Revenues	936	94	113	9,565	74	616	291	41,414	395	194	53,692
Expenses:											
Curator Salary & Benefits	-	-	-	-	-	(57,533)	-	(28,123)	-	-	(85,656)
Operating Expenses	(7,702)	-	-	-	-	-	-	(24,013)	(144)	-	(31,859)
Scholarships	-	-	-	-	-	-	-	-	-	-	-
Library Acquisitions	(19,205)			(7,999)	(9,181)				(12,821)		(49,206)
Total Expenses	(26,907)			(7,999)	(9,181)	(57,533)		(52,136)	(12,965)		(166,721)
NET INCOME	(25,971)	94	113	1,566	(9,107)	(56,917)	291	(10,722)	(12,570)	194	(113,029)
Transfer from Endowment Earnings -											
Distribution to Expendable	16,673	4,989	539	2,547	1,058	54,422	-	-	-	-	80,228
Fund Balance, Beginning	35,767	148	5,070	5,442	8,135	2,650	14,405	91,810	12,570	9,615	185,612
Fund Balance, End	26,469	5,231	5,722	9,555	86	155	14,696	81,088	-	9,809	152,811

Special Collection of the St. Louis Mercantile Library at UM-St. Louis

#### CONSOLIDATING INCOME STATEMENT AND CHANGES IN FUND BALANCE

For the Fiscal Year Ended June 30, 2011

	John W.			Union		Robert					
	Jonn w. Barriger III	Elizabeth	AAR	Union Pacific	CN	McKnight	John W.				Total
Endowed Funds	Library	Barriger Book	Scholarship	Acquisitions	Acquisitions	Curatorship	Barriger IV				Endowed
Revenues:								=			
Gifts - Campaign for Excel. & Growth	-	-	-	9,500	-	-	-				9,500
Gifts - Other	-	-	-	-	-	-	5,032				5,032
Investment Earnings	67,696	20,254	2,189	10,328	4,294	220,655	3,414				328,830
Other Revenue											
Total Revenues	67,696	20,254	2,189	19,828	4,294	220,655	8,446				343,362
Expenses:											
Endowment Management Fee	(3,474)	(1,039)	(112)	-	(220)	-	-				(4,845)
Transfer from Endowment Earnings -											
Distribution to Expendable	(17,367)	(5,196)	(562)	(2,628)	(1,102)	(56,143)	-				(82,998)
Fund Balance, Beginning	333,805	99,878	10,793	50,507	21,174	1,079,097	13,590				1,608,844
Fund Balance, End	380,660	113,897	12,308	67,707	24,146	1,243,609	22,036				1,864,363
		Funds	with a Related E	Endowed Fund (Se	ee Above)			Expendable	Funds Only		
									The West		
	John W.			Union		Robert	Oral	Barriger	the	Robert	
	Barriger III	Elizabeth	AAR	Pacific	CN	McKnight	History	Campaign for	Railroads	McKnight	Total
Expendable Funds	Library	Barriger Book	Scholarship	Acquisitions	Acquisitions	Curatorship	Project	E&G	Made	Manuscript	Expendable
Revenues:											
Gifts - Campaign for Excel. & Growth	-	-	-	-	-	-	-	34,693	-	-	34,693
Gifts - Other	-	-	-	-	-	-	-	-	-	-	-
Investment Earnings	885	88	98	261	159	550	285	1,832	281	190	4,629
Other Revenue								1,399	805		2,204

159

159

1,102

6,874

8,135

550

(54,940)

(54,940)

(54,390)

56,143

897

2,650

190

190

9,425

9,615

37,924

(24,474)

(975)

(25,449)

12,475

79,335

91,810

285

14,120

14,405

1,086

(2,976)

(2,976)

(1,890)

14,460

12,570

41,526

(54,940)

(40,217)

(19,547)

(114,704)

(73,178)

82,998 175,792

185,612

Total Revenues

Curator Salary & Benefits

Total Expenses

Transfer from Endowment Earnings -Distribution to Expendable

Operating Expenses

Library Acquisitions

NET INCOME

Fund Balance, Beginning

Fund Balance, End

Scholarships

Expenses:

88

(147)

(8,483)

(8,630)

(8,542)

5,196

3,494

148

98

98

562

4,410

5,070

261

(7,996)

(7,996)

(7,735)

2,628

10,549

5,442

885

(12,620)

(2,093)

(14,713)

(13,828)

17,367

32,228

#### John W. Barriger III National Railroad Library

#### Special Collection of the St. Louis Mercantile Library at UM-St. Louis

#### CONSOLIDATING INCOME STATEMENT AND CHANGES IN FUND BALANCE

				F	For the Fiscal Year I	Ended June 30, 2010					
	John W. Barriger III	Elizabeth	AAR	Union Pacific	CN	Robert McKnight	John W.				Total
Endowed Funds	Library	Barriger Book	Scholarship	Acquisitions	Acquisitions	Curatorship	Barriger IV	_			Endowed
Revenues:											
Gifts - Campaign for Excel. & Growth	-	-	-	-	-	-	-				-
Gifts - Other	-	-	-	-	-	-	5,351				5,351
Investment Earnings	34,464	10,313	1,115	5,215	2,186	111,414	719				165,426
Other Revenue							-				
Total Revenues	34,464	10,313	1,115	5,215	2,186	111,414	6,070				170,777
Transfer from Endowment Earnings -											
Distribution to Expendable	(18,016)	(5,391)	(583)	(2,726)	(1,143)	(58,242)	-				(86,101
Fund Balance, Beginning	317,357	94,956	10,261	48,018	20,131	1,025,925	7,520				1,524,168
Fund Balance, End	333,805	99,878	10,793	50,507	21,174	1,079,097	13,590				1,608,844
	Funds with a Related Endowed Fund (See Above)  Expendable Funds Only  The West										
	John W.			Union		Robert	Oral	Barriger	the	Robert	
	Barriger III	Elizabeth	AAR	Pacific	CN	McKnight	History	Campaign for	Railroads	McKnight	Total
Expendable Funds	Library	Barriger Book	Scholarship	Acquisitions	Acquisitions	Curatorship	Project	E&G	Made	Manuscript	Expendable
Revenues:											
Gifts - Campaign for Excel. & Growth	-	-	-	-	-	-	-	49,220	-	-	49,220
Gifts - Other	775	60	-	-	-	-	-	-	-	-	835
Investment Earnings	781	118	106	252	164	707	339	2,119	347	226	5,159
Other Revenue								853	2,346		3,199
Total Revenues	1,556	178	106	252	164	707	339	52,192	2,693	226	58,413
Expenses:											
Curator Salary & Benefits	-	-	-	-	-	(59,348)	-	-	-	-	(59,348
Operating Expenses	(2,770)	-	-	-	-	-	(79)	(49,725)	(2,080)	-	(54,654
Scholarships	-	-	-	-	-	-	-	-	-	-	-
Library Acquisitions		(2,177)						(4,054)			(6,23
Total Expenses	(2,770)	(2,177)	-	-	-	(59,348)	(79)	(53,779)	(2,080)	-	(120,233
NET INCOME	(1,214)		106	252	164	(58,641)	260		613	226	(61,820
	(1,217)	(-,,,,,)	.00	232	104	(50,0.1)	200	(1,507)	015		(01,02

1,143

5,567

6,874

58,242

1,296

897

13,860

14,120

80,922

79,335

13,847

14,460

9,199

9,425

86,101

151,511

175,792

Transfer from Endowment Earnings -Distribution to Expendable

Fund Balance, Beginning

Fund Balance, End

18,016

15,426

32,228

5,391

3,494

102

583

3,721

4,410

2,726

7,571

#### John W. Barriger III National Railroad Library Special Collection of the St. Louis Mercantile Library at UM-St. Louis

#### CONSOLIDATING INCOME STATEMENT AND CHANGES IN FUND BALANCE

For the Period from the Effective Affiliation Date of April 1, 1997 through June 30, 2012

Endowed Funds	John W. Barriger III Library	Elizabeth Barriger Book	AAR Scholarship	Union Pacific Acquisitions	CN Acquisitions	Robert McKnight Curatorship	John W. Barriger IV				Total Endowed
Revenues: Gifts - Campaign for											
Excellence & Growth	-	-	10,000	57,000	20,000	1,000,000	-				1,087,000
Gifts - Other Investment Earnings Other Revenue	77,693 313,887	13,971 90,769	6,648	26,433	11,295	491,848	18,683 3,115				110,347 943,995
Total Revenues Expenses:	391,580	104,740	16,648	83,433	31,295	1,491,848	21,798				2,141,342
Endowment Management Fee Transfer from Endowment Earnings -	(6,759)	(2,022)	(218)	-	(428)	-	-				(9,427)
Distribution to Expendable Transfer from Campaign -	(229,303)	(66,463)	(4,894)	(18,922)	(8,235)	(391,487)	-				(719,304)
to McKnight Curatorship Fund Balance, Beginning	201,269	70,499	<u>-</u>		<u>-</u>	75,920					75,920 271,768
Fund Balance, End	356,787	106,754	11,536	64,511	22,632	1,176,281	21,798				1,760,299
	Funds with a Related Endowed Fund (See Above) Expendable Funds Only *										
									The West		
	John W.	Elizabeth		Union		Robert	Oral	Barriger	the	Robert	
	Barriger III	Barriger	AAR	Pacific	CN	McKnight	History	Campaign for	Railroads	McKnight	Total
Expendable Funds	Library	Book	Scholarship	Acquisitions	Acquisitions	Curatorship	Project	E&G	Made	Manuscript	Expendable
Revenues:											
Gifts - Campaign for Excellence & Growth			_	12,000			_	526,479			538,479
Gifts - Other	74,226	9,310		12,000			2,750	520,477	254,111	15,000	355,397
Investment Earnings	9,649	7,652	828	1,639	1,032	6,646	8,357	35,321	10,896	1,589	83,609
Other Revenue	27	7,032	-	1,037	1,032	-	0,557	2,252	3,440	1,507	5,719
Total Revenues	83,902	16,962	828	13,639	1,032	6,646	11,107	564,052	268,447	16,589	983,204
Expenses:	03,702	10,702	020	13,037	1,032	0,040	11,107	304,032	200,117	10,505	705,204
Curator Salary & Benefits	(78,831)			_		(397,978)	_	(28,123)			(504,932)
Operating Expenses	(165,631)	(14,955)	-	(75)	-	(391,916)	(4,364)	(259,163)	(255,626)	(6,780)	(706,594)
Scholarships	(105,051)	(14,933)	-	(13)	-	-	(4,304)	(239,103)	(233,020)	(0,780)	(700,334)
			_	-	-	-	-	(119,758)	(12,821)	-	(270,204)
	(42, 274)	(63 239)	_	(22.931)	(9 181)	_					
Library Acquisitions	(42,274)	(63,239)	<u>-</u>	(22,931)	(9,181)		(4.364)			(6.780)	
	(42,274) (286,736)	(63,239) (78,194)		(22,931) (23,006)	(9,181)	(397,978)	(4,364)	(407,044)	(268,447)	(6,780)	(1,481,730)
Library Acquisitions Total Expenses	(286,736)	(78,194)		(23,006)	(9,181)	(397,978)		(407,044)			(1,481,730)
Library Acquisitions Total Expenses NET INCOME			828				(4,364)			(6,780)	
Library Acquisitions Total Expenses  NET INCOME Transfer from Endowment Earnings -	(286,736)	(78,194)	828	(9,367)	(9,181)	(397,978)		(407,044)			(1,481,730)
Library Acquisitions Total Expenses  NET INCOME Transfer from Endowment Earnings - Distribution to Expendable	(286,736)	(78,194)		(23,006)	(9,181)	(397,978)		(407,044)			(1,481,730)
Library Acquisitions Total Expenses  NET INCOME Transfer from Endowment Earnings - Distribution to Expendable Transfer from Campaign -	(286,736)	(78,194)	828	(9,367)	(9,181)	(397,978)		(407,044) 157,008			(1,481,730) (498,526) 719,304
Library Acquisitions Total Expenses  NET INCOME  Transfer from Endowment Earnings - Distribution to Expendable	(286,736)	(78,194)	828	(9,367)	(9,181)	(397,978)		(407,044)			(1,481,730)

<sup>\*</sup> The Photo Negative Fund has been excluded from this listing as it was closed in 1999.

#### John W. Barriger III National Railroad Library Special Collection of the St. Louis Mercantile Library at UM-St. Louis

#### NOTES TO THE REPORT

#### 1. BASIS FOR REPORTING AND KEY ACCOUNTING POLICIES

The St. Louis Mercantile Library ("The Mercantile") affiliated with the University of Missouri-St. Louis ("University") effective April 1, 1997. Within The Mercantile is housed the John Barriger III National Library. The Mercantile and University's fiscal year both end on June 30.

These financial statements are not presented in accordance with generally accepted accounting principles and are intended solely for use by the Barriger Library Board of Direction. The University does not guarantee or certify as to the fairness of the presentation of these financial statements and does reserve the right to revise them at any time for any reason.

The University's Endowment Funds includes all gifts, bequests and other funds directed to be used to support a University program in perpetuity. The primary objective of the management of the endowment assets is to ensure that the endowment fund supports continually the purposes established in conformance with donor stipulations with the restriction that the principal is not expendable. The University's Expendable Funds includes all gifts, bequests, and distributions from related endowment funds made in accordance with University policy and donor stipulations. Expendable Funds may be expended only per the stipulations of the donor.

Capitalization of assets is not recorded within the accounting records of the Barriger Library in accordance with University accounting policies and procedures. Gifts-In-Kind, such as books, maps and artwork are subject to capitalization on the University's financial statements. It is the policy of the University that collections which consist of works of art and other historical artifacts are considered inexhaustible and are not been subject to depreciation.

Securities received as gifts by the Barriger Library are sold immediately as per University policy. Then the cash proceeds are transferred to the appropriate gift account in accordance with the stipulations of the donor.

#### 2. INVESTMENTS

Endowed funds are invested in the University of Missouri Endowment Pool (also called the Balanced Pool). Investments are stated at fair market value. Investment earnings include net unrealized gains or losses on investments.

#### 3. BARRIGER LIBRARY CURATOR

In connection with the affiliation, the University agreed to employ all St. Louis Mercantile Library employees, as well to hire and employ a Curator for the Barriger Library collection. Gregory Ames was subsequently hired. Mr. Ames retired during the summer of 2011. Until the new curator was hired this account was used to support other Library staff working in the Barriger Library. A new curator, Mr. Nicholas Fry joined the Barriger Library on February 1, 2012 as its new curator.

		June 30,				
	2010	2011	2012	2012		
John W. Barriger III Library Expendable Funds	_	_	-	(78,831)		
Barriger Campaign E&G *	-	-	(28,123)	(28,123)		
Robert McKnight Curatorship	(59,348)	(54,940)	(57,533)	(397,978)		
Total Barriger Library Funds	(59,348)	(54,940)	(85,656)	(504,932)		
Mercantile Library Funds	(18,238)	(23,546)	(375)	(328,851)		
Curator and Support Staff Salary & Benefits	(77,586)	(78,486)	(86,031)	(833,783)		

#### John W. Barriger III National Railroad Library Special Collection of the St. Louis Mercantile Library at UM-St. Louis

#### NOTES TO THE REPORT

#### 4. BARRIGER ENDOWED PROFESSORSHIP AND ROBERT MCKNIGHT UNITRUST ACCOUNTS

At the time of affiliation, the Barriger Library endowed a Professorship in the Center for Transportation Studies. In addition, on April 20, 1998, the Robert McKnight Unitrust was established for the long-term benefit of the Library. These funds are not available for the day-to-day operation of the Barriger Library itself. The following information summarizes the activities in these accounts from April 1, 1997 through June 30, 2012.

		John W. Barriger III Endowed Professorship		
	Endowed	Expendable	Unitrust	Totals
Revenues				
Gift to Unitrust	-	-	1,729,375	1,729,375
Investment Earnings	671,086	26,176	832,658	1,529,920
State Matching	-	492,023	-	492,023
Other Revenue	-	29	-	29
Expenses				
Payments to Beneficiary	-	-	(1,120,631)	(1,120,631)
Endowment Management Fee	(14,657)	-	-	(14,657)
Expenses of Center for Transportation Studies	-	(950,934)	-	(950,934)
	656,429	(432,706)	1,441,402	1,665,125
Transfer from Endowment Earnings				
Distribution to Expendable	(432,724)	432,724	-	-
Fund Balance, Beginning	550,000			550,000
Fund Balance, End	773,705	18	1,441,402	2,215,125

#### 5. FINANCIAL REPORTS FOR PRIOR FISCAL YEARS

Detailed financial reports for prior fiscal years can be found on the Barriger Library Website: http://www.umsl.edu/mercantile/barriger/barriger-board-of-trustees.html

#### 6. ROUNDING OF DOLLAR AMOUNTS

Small rounding differences may occur as the amounts are rounded to the nearest whole dollar.

#### 7. JOHN W. BARRIGER III LIBRARY EXPENDABLE FUNDS

From Fiscal Year 1997 to FY 2000, there were two separate John W. Barriger III Library Expendable Funds; they have been combined into one reporting entity herein.

#### John W. Barriger III National Railroad Library Special Collection of the St. Louis Mercantile Library at UM-St. Louis

#### NOTES TO THE REPORT

#### 8. GIFTS

Gift revenues reported in the accompanying income statements include cash and marketable securities only. John W. Barriger Library Expendable Funds have also received gifts-in-kind, principally books and collections, subsequent to April 1, 1997 that are not included in reported gift income. The table below includes gifts-in-kind:

		June 30,		April 1, 1997 Through 30-Jun
	2010	2011	2012	2012
John W. Barriger III Library Expendable Funds:				
Gifts as Reported	775	-	-	74,226
Gifts-In-Kind	15,725	11,900	5,713	568,860
Total Revenues	16,500	11,900	5,713	643,086